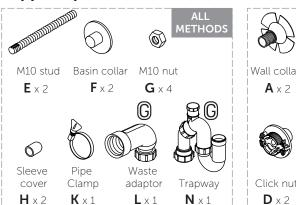
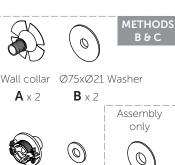
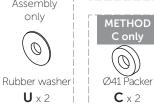
Supplied parts:



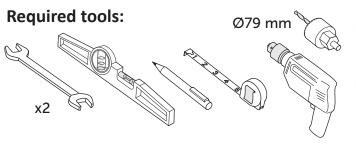


washer

M x 2



Items marked $\ensuremath{\mathbb{G}}$ contain a silver biocide antimicrobial substance





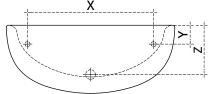


(0)

Ø75xØ10.5 Washer

P x 2

Drilled hole dimensions:



	X	Y	Z
S0430 S0431 S0432	375	55	145
S0444	475	55	145
S0433 S0435	290	55	145

National Plumbing & Drainage code:

The product covered by this installation instruction must be installed as described and in accordance with relevant local regulations. Installations not complying may void the product performance & warranty. Armitage Shanks strongly recommends that this product is fitted by a professional installer. The product is designed to meet the requirements of BS EN 274:2002 and is to be used for waste water only. To install, tighten each nut [G] with a torque no greater than 20Nm and pipe securing clip [K] no greater than 3Nm. Check for water tightness. Waste pipes must be supported; do not connect to the trap without sufficient support. Service temperature range 15°C to 90°C. Maximum operating pressure 10kPA (0.1bar).

Armitage Shanks

Armitage Shanks

Armitage
Rugeley
Staffordshire
WS15 4BT
England
+44 (0)154 349 0253

Customer Care Helpline +44 (0)154 341 3266 Customer Care Fax +44 (0)154 341 3240

Customer Care Email aftersalesnonresidential@armitageshanks.co.uk

Armitage Shanks pursues a policy of continuing improvement in design and performance of its products. The right is therefore reserved to vary specification without notice.

(SmartGuard)

Panel Fixation & 1¼ Waste Connection Assembly and Installation Instruction

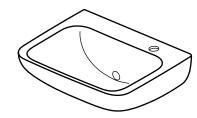


Back of panel accessible from inside the room



METHOD B

12 to 22mm thick panel - back of panel not accessible from inside the room



METHOD C

26 to 36mm thick panel - back of panel not accessible from inside the room

Items in this pack contain a silver biocide antimicrobial substance

\$0430, \$0444, \$0431, \$0433 & \$0435



